


STATE OF OKLAHOMA OFFICE OF THE STATE AUDITOR & INSPECTOR

M N G

OKLAHOMA HORSE RACING COMMISSION STATISTICAL AUDIT REPORT OF GAMING OPERATIONS

BLUE RIBBON DOWNS RACINO, WILL ROGERS DOWNS AND REMINGTON PARK

AUGUST 2006



JEFF A. McMahan, CFE Oklahoma State Auditor & Inspector OKLAHOMA HORSE RACING COMMISSION
STATISTICAL REPORT OF GAMING OPERATIONS
BLUE RIBBON DOWNS RACINO, WILL ROGERS DOWNS
AND REMINGTON PARK
AUGUST 2006

This publication is printed and issued by the State Auditor and Inspector as authorized by 74 O.S. 2001, § 212 and 74 O.S. 2001, § 3105. Forty copies have been prepared and distributed at a cost of \$81.95. Copies have been deposited with the Publications Clearinghouse of the Oklahoma Department of Libraries.



Jeff A. McMahan State Auditor and Inspector

September 12, 2006

TO THE MEMBERS OF THE OKLAHOMA HORSE RACING COMMISSION

Transmitted herewith is the Statistical Report of Gaming Operations for Blue Ribbon Downs Racino, Will Rogers Downs and Remington Park for the month of August 2006, which is the result of our monitoring and data accumulation.

We wish to take this opportunity to express our appreciation for the assistance and cooperation extended to our office during this time.

The Office of the State Auditor and Inspector is committed to serve the public interest by providing independent oversight by issuing reports that serve as a management tool to the state. Our goal is to ensure a government, which is accountable to the people of the State of Oklahoma.

Sincerely,

State Auditor and Inspector

OKLAHOMA HORSE RACING COMMISSION STATISTICAL REPORT OF GAMING OPERATIONS BLUE RIBBON DOWNS RACINO, WILL ROGERS DOWNS AND REMINGTON PARK FOR THE MONTH OF AUGUST 2006

TABLE OF CONTENTS

	Page
STATE AUDITOR AND INSPECTOR LETTER	
STATISTICAL REPORT OF GAMING OPERATIONS	



Jeff A. McMahan State Auditor and Inspector

TO THE MEMBERS OF THE OKLAHOMA HORSE RACING COMMISSION

We compiled the information presented in this report from the statistical data obtained from the gaming vendors and licensees located at Blue Ribbon Downs Racino, Will Rogers Downs and Remington Park for the month of August 2006.

We were not engaged to perform an audit in accordance with generally accepted auditing standards, the objective of which would be the expression of an opinion on specified elements or accounts. Accordingly, we do not express such an opinion. This report relates only to the procedures specified above and does not extend to any financial statements of the racetracks or racinos taken as a whole.

In planning and performing these procedures, we considered the internal control structure of the gaming departments; however, our procedures were substantially less in scope than the procedures we would have applied if we had been engaged to express an opinion on the internal controls. Accordingly, we do not express an opinion on their internal control structure.

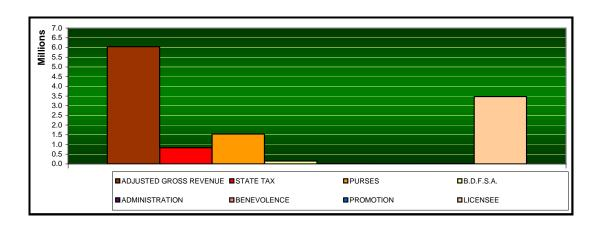
Sincerely,

September 11, 2006

JEFF A. McMAHAN, CFE State Auditor and Inspector

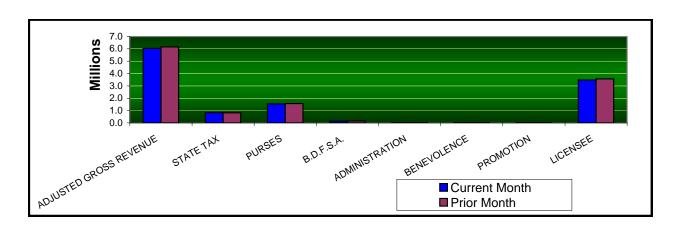
OKLAHOMA STATE AUDITOR & INSPECTOR GAMING AT OKLAHOMA HORSE RACING TRACKS AUGUST 2006

	TOTAL	BLUE RIBBON	WILL ROGERS	REMINGTON
Coming Days This Month	<u>TOTAL</u> 93	<u>DOWNS</u> 31	DOWNS 31	<u>PARK</u> 31
Gaming Days This Month Opening Date	93	10/17/05	12/09/05	11/21/05
Opening Date		10/17/05	12/09/03	11/21/05
Adjusted Gross Revenue	\$6,046,952.33	\$366,844.24	\$1,119,270.38	\$4,560,837.71
State Tax				
Higher Education Trust Fund	99,928.45	4,402.13	13,431.24	82,095.08
Education Reform	732,808.66	32,282.29	98,495.79	602,030.58
Purse Fund				
<u>Purses</u>				
Thoroughbred	753,412.50	36,523.93	111,437.36	605,451.21
Quarterhorse	692,867.38	36,523.93	111,437.36	544,906.09
Paint & Appaloosa	93,425.41	8,116.43	24,763.86	60,545.12
Breeding Development Fund				
Special Account				
Thoroughbred	76,618.22	3,714.30	11,332.61	61,571.31
Quarterhorse	70,461.09	3,714.30	11,332.61	55,414.18
Paint & Appaloosa	9,500.89	825.40	2,518.36	6,157.13
<u>Administration</u>				
Thoroughbred	8,513.14	412.70	1,259.18	6,841.26
Quarterhorse	7,829.01	412.70	1,259.18	6,157.13
Paint & Appaloosa	1,055.66	91.71	279.82	684.13
<u>Benevolence</u>				
Thoroughbred	4,256.57	206.35	629.59	3,420.63
Quarterhorse	3,914.51	206.35	629.59	3,078.57
Paint & Appaloosa	527.83	45.86	139.91	342.06
<u>Promotions</u>				
Thoroughbred	8,513.14	412.70	1,259.18	6,841.26
Quarterhorse	7,829.01	412.70	1,259.18	6,157.13
Paint & Appaloosa	1,055.66	91.71	279.82	684.13
Licensee	\$3,474,435.20	\$238,448.75	\$727,525.74	\$2,508,460.71



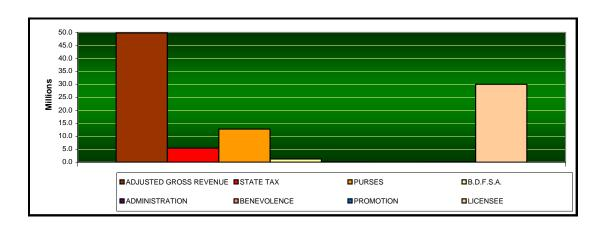
OKLAHOMA STATE AUDITOR & INSPECTOR GAMING AT OKLAHOMA HORSE RACING TRACKS AUGUST 2006

	TOTAL	PRIOR	% CHANGE	PRIOR	% <u>CHANGE</u>
Gaming Days	<u>TOTAL</u> 93	<u>MONTH</u> 93	0.00%	<u>YEAR</u> 0	0.00%
Opening Date			0.0076	· ·	0.0070
· ·					
Adjusted Gross Revenue	\$6,046,952.33	\$6,152,146.16	-1.71%	\$0.00	0.00%
State Tax					
Higher Education Trust Fund	99,928.45	97,712.86	2.27%	0.00	0.00%
Education Reform	732,808.66	716,560.98	2.27%	0.00	0.00%
Purse Fund					
Purses					
Thoroughbred	753,412.50	768,555.07	-1.97%	0.00	0.00%
Quarterhorse	692,867.38	706,142.26	-1.88%	0.00	0.00%
Paint & Appaloosa	93,425.41	94,507.70	-1.15%	0.00	0.00%
Breeding Development Fund					
Special Account					
Thoroughbred	76,618.22	78,158.14	-1.97%	0.00	0.00%
Quarterhorse	70,461.09	71,811.07	-1.88%	0.00	0.00%
Paint & Appaloosa	9,500.89	9,610.95	-1.15%	0.00	0.00%
<u>Administration</u>					
Thoroughbred	8,513.14	8,684.23	-1.97%	0.00	0.00%
Quarterhorse	7,829.01	7,979.00	-1.88%	0.00	0.00%
Paint & Appaloosa	1,055.66	1,067.88	-1.14%	0.00	0.00%
<u>Benevolence</u>					
Thoroughbred	4,256.57	4,342.13	-1.97%	0.00	0.00%
Quarterhorse	3,914.51	3,989.51	-1.88%	0.00	0.00%
Paint & Appaloosa	527.83	533.94	-1.14%	0.00	0.00%
<u>Promotions</u>					/
Thoroughbred	8,513.14	8,684.23	-1.97%	0.00	0.00%
Quarterhorse	7,829.01	7,979.00	-1.88%	0.00	0.00%
Paint & Appaloosa	1,055.66	1,067.88	-1.14%	0.00	0.00%
Licensee	\$3,474,435.20	\$3,564,759.33	-2.53%	\$0.00	0.00%



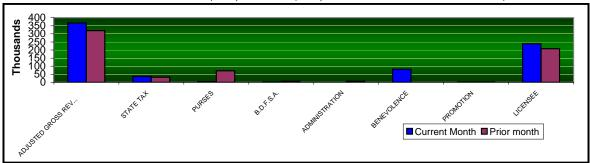
OKLAHOMA STATE AUDITOR & INSPECTOR GAMING AT OKLAHOMA HORSE RACING TRACKS CALENDAR 2006

		BLUE RIBBON	WILL ROGERS	REMINGTON
	<u>TOTAL</u>	DOWNS	DOWNS	<u>PARK</u>
Gaming Days This Year	729	243	243	243
Opening Date		10/17/05	12/09/05	11/21/05
Adjusted Gross Revenue	\$49,844,471.22	<u>\$3,565,813.43</u>	\$7,736,635.41	\$38,542,022.38
State Tax				
Higher Education Trust Fund	649,385.79	42,789.76	92,839.62	513,756.41
Education Reform	4,762,162.45	313,791.58	680,823.91	3,767,546.96
Purse Fund				
Purses				
Thoroughbred	6,241,753.55	355,021.31	770,278.76	5,116,453.48
Quarterhorse	5,730,108.21	355,021.31	770,278.76	4,604,808.14
Paint & Appaloosa	761,712.04	78,893.62	171,173.07	511,645.35
Breeding Development Fund	701,712.01	70,000.02	17 1,17 0.07	011,010.00
Special Account				
Thoroughbred	634,754.59	36,103.86	78,333.43	520,317.30
Quarterhorse	582,722.88	36,103.86	78,333.43	468,285.59
Paint & Appaloosa	77,462.23	8,023.08	17,407.44	52,031.71
Administration	,	2,0_2.00	,	,
Thoroughbred	70,528.25	4,011.53	8,703.70	57,813.02
Quarterhorse	64,746.94	4,011.53	8,703.70	52,031.71
Paint & Appaloosa	8,606.95	891.46	1,934.17	5,781.32
Benevolence	,		•	,
Thoroughbred	35,264.17	2,005.77	4,351.87	28,906.53
Quarterhorse	32,373.51	2,005.77	4,351.87	26,015.87
Paint & Appaloosa	4,303.46	445.73	967.08	2,890.65
<u>Promotions</u>				
Thoroughbred	70,525.25	4,011.53	8,700.70	57,813.02
Quarterhorse	64,743.94	4,011.53	8,700.70	52,031.71
Paint & Appaloosa	8,606.95	891.46	1,934.17	5,781.32
Licensee	\$30,044,704.03	\$2,317,778.74	\$5,028,813.00	\$22,698,112.29



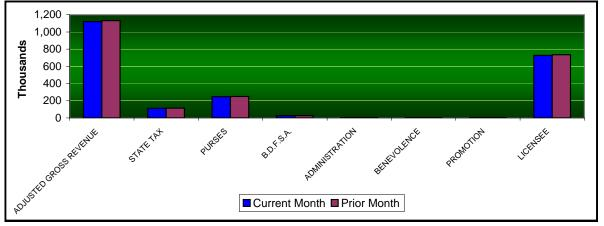
OKLAHOMA STATE AUDITOR & INSPECTOR GAMING AT OKLAHOMA HORSE RACING TRACKS AUGUST 2006

Blue Ribbon Downs	CURRENT MONTH	PRIOR MONTH	% CHANGE	PRIOR YEAR	% CHANGE
Gaming Days	31	31	0.00%	1 EAK 0	0.00%
Opening Date	10/17/2005	-		-	
Adjusted Gross Revenue	\$366,844.24	\$320,295.70	14.53%	\$0.00	0.00%
State Tax					
Higher Education Trust Fund	4,402.13	3,843.55	14.53%	0.00	0.00%
Education Reform	32,282.29	28,186.02	14.53%	0.00	0.00%
	- , -	-,		-	
Purse Fund					
<u>Purses</u>					
Thoroughbred	36,523.93	31,889.44	14.53%	0.00	0.00%
Quarterhorse	36,523.93	31,889.44	14.53%	0.00	0.00%
Paint & Appaloosa	8,116.43	7,086.54	14.53%	0.00	0.00%
Breeding Development Fund					
Special Account					
Thoroughbred	3,714.30	3,242.99	14.53%	0.00	0.00%
Quarterhorse	3,714.30	3,242.99	14.53%	0.00	0.00%
Paint & Appaloosa	825.40	720.67	14.53%	0.00	0.00%
<u>Administration</u>					
Thoroughbred	412.70	360.33	14.53%	0.00	0.00%
Quarterhorse	412.70	360.33	14.53%	0.00	0.00%
Paint & Appaloosa	91.71	80.07	14.54%	0.00	0.00%
Benevolence					
Thoroughbred	206.35	180.17	14.53%	0.00	0.00%
Quarterhorse	206.35	180.17	14.53%	0.00	0.00%
Paint & Appaloosa	45.86	40.04	14.54%	0.00	0.00%
<u>Promotions</u>					
Thoroughbred	412.70	360.33	14.53%	0.00	0.00%
Quarterhorse	412.70	360.33	14.53%	0.00	0.00%
Paint & Appaloosa	91.71	80.07	14.54%	0.00	0.00%
Licensee	\$220.440.75	#200 402 22	14 520/	¢ 0.00	0.000/
Licensee	\$238,448.75	\$208,192.22	14.53%	\$0.00	0.00%



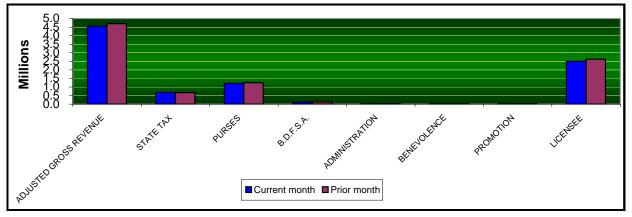
OKLAHOMA STATE AUDITOR & INSPECTOR GAMING AT OKLAHOMA HORSE RACING TRACKS AUGUST 2006

Will Rogers Downs	CURRENT MONTH	PRIOR MONTH	% CHANGE	PRIOR YEAR	% CHANGE
Gaming Days Opening Date	31 12/09/05	31	0.00%	0	0.00%
Adjusted Gross Revenue	\$1,119,270.38	\$1,130,320.85	-0.98%	\$0.00	0.00%
State Tax					
Higher Education Trust Fund	13,431.24	13,563.85	-0.98%	0.00	0.00%
Education Reform	98,495.79	99,468.23	-0.98%	0.00	0.00%
Purse Fund					
<u>Purses</u>					
Thoroughbred	111,437.36	112,537.57	-0.98%	0.00	0.00%
Quarterhorse	111,437.36	112,537.57	-0.98%	0.00	0.00%
Paint & Appaloosa	24,763.86	25,008.35	-0.98%	0.00	0.00%
Breeding Development Fund					
Special Account					
Thoroughbred	11,332.61	11,444.50	-0.98%	0.00	0.00%
Quarterhorse	11,332.61	11,444.50	-0.98%	0.00	0.00%
Paint & Appaloosa	2,518.36	2,543.22	-0.98%	0.00	0.00%
<u>Administration</u>					
Thoroughbred	1,259.18	1,271.61	-0.98%	0.00	0.00%
Quarterhorse	1,259.18	1,271.61	-0.98%	0.00	0.00%
Paint & Appaloosa	279.82	282.58	-0.98%	0.00	0.00%
<u>Benevolence</u>					
Thoroughbred	629.59	635.81	-0.98%	0.00	0.00%
Quarterhorse	629.59	635.81	-0.98%	0.00	0.00%
Paint & Appaloosa	139.91	141.29	-0.98%	0.00	0.00%
<u>Promotions</u>					
Thoroughbred	1,259.18	1,271.61	-0.98%	0.00	0.00%
Quarterhorse	1,259.18	1,271.61	-0.98%	0.00	0.00%
Paint & Appaloosa	279.82	282.58	-0.98%	0.00	0.00%
Licensee	\$727,525.74	\$734,708.55	-0.98%	\$0.00	0.00%



OKLAHOMA STATE AUDITOR & INSPECTOR GAMING AT OKLAHOMA HORSE RACING TRACKS AUGUST 2006

Remington Park	CURRENT	PRIOR	%	PRIOR	%
Gaming Days	<u>MONTH</u> 31	<u>MONTH</u> 31	<u>CHANGE</u> 0.00%	<u>YEAR</u> 0	0.00%
Opening Date	11/21/05	01	0.0070	Ü	0.0070
oponing Date	1 1/2 1/00				
Adjusted Gross Revenue	\$4,560,837.71	\$4,701,529.61	-2.99%	\$0.00	0.00%
State Tax					
Higher Education Trust Fund	82,095.08	80,305.46	2.23%	0.00	0.00%
Education Reform	602,030.58	588,906.73	2.23%	0.00	0.00%
Purse Fund					
_ Purses					
Thoroughbred	605,451.21	624,128.06	-2.99%	0.00	0.00%
Quarterhorse	544,906.09	561,715.25	-2.99%	0.00	0.00%
Paint & Appaloosa	60,545.12	62,412.81	-2.99%	0.00	0.00%
Breeding Development Fund					
Special Account					
Thoroughbred	61,571.31	63,470.65	-2.99%	0.00	0.00%
Quarterhorse	55,414.18	57,123.58	-2.99%	0.00	0.00%
Paint & Appaloosa	6,157.13	6,347.06	-2.99%	0.00	0.00%
<u>Administration</u>					
Thoroughbred	6,841.26	7,052.29	-2.99%	0.00	0.00%
Quarterhorse	6,157.13	6,347.06	-2.99%	0.00	0.00%
Paint & Appaloosa	684.13	705.23	-2.99%	0.00	0.00%
<u>Benevolence</u>					
Thoroughbred	3,420.63	3,526.15	-2.99%	0.00	0.00%
Quarterhorse	3,078.57	3,173.53	-2.99%	0.00	0.00%
Paint & Appaloosa	342.06	352.61	-2.99%	0.00	0.00%
<u>Promotions</u>					
Thoroughbred	6,841.26	7,052.29	-2.99%	0.00	0.00%
Quarterhorse	6,157.13	6,347.06	-2.99%	0.00	0.00%
Paint & Appaloosa	684.13	705.23	-2.99%	0.00	0.00%
Licensee	\$2,508,460.71	\$2,621,858.56	-4.33%	\$0.00	0.00%





OFFICE OF THE STATE AUDITOR & INSPECTOR 2300 NORTH LINCOLN BOULEVARD, ROOM 100 OKLAHOMA CITY, OKLAHOMA 73105-4896 405-521-3495

WWW.SAI.STATE.OK.US